

STONEAGE

20MM EXTERNAL LEVATO MONO PAVER

3 COLOURS





- Stoneage is a stunning tile range drawing on both modern and architectural influences, adding sophisticated style to outdoor spaces.
- Textured surface.
- Available in a 10mm thickness for indoor coordination.









COLOURS







Variation

Please Note: Tones in these images are indicative. Real samples can be requested for free.

TECHNICAL INFORMATION

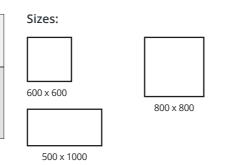
	FORMAT SIZE	FINISH	THICKNESS	SLIP
1 2 3	500 x 1000	Textured	20mm	R11 (A, B & C)
	600 x 600	Textured	20mm	R11 (A, B & C)
	800 x 800	Textured	20mm	R11 (A, B & C)

Please Note: All sizes are nominal. If required, please contact us for exact working sizes.

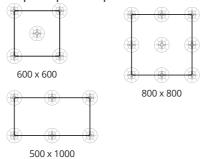
All porcelain tiles have rectified edges.

BREAKING STRENGTH	ISO 10545 - 4		1: >10.000N k 03: >13.000N
POINT LOAD	EN 12825	CENTRE SIDE CENTRE DIAGONAL	500x1000 9,13kN 6,22kN 9,26kN
RESISTANCE TO ABRASION	ISO 10545 - 6	<175mm³	

Please Note: For voids in excess of 100mm, Surface 360 recommends using our Impact Control Membrane (ICM). To be applied to the underside of paving, in all affected areas.







Please visit our website or contact Surface 360 regarding the 'Sustainable Accreditations' for this tile range.

SURFACE 360

STONEAGE

10MM INTERNAL LEVATO PORCELAIN TILE

3 COLOURS





- Stoneage is a stunning tile range drawing on both modern and architectural influences, adding sophisticated style to outdoor spaces.
- · Natural and polished finishes available.
- Available in a 20mm thickness for outdoor coordination.











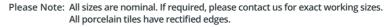


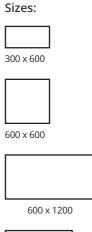
Slight Variation

Please Note: Tones in these images are indicative. Real samples can be requested for free.

TECHNICAL INFORMATION

	FORMAT SIZE	FINISH	THICKNESS	SLIP
1	300 x 600	Natural	10mm	R10
	300 x 600	Polished	10mm	NA
2	600 x 600	Natural	10mm	R10
	600 x 600	Polished	10mm	NA
3	600 x 1200	Natural	10mm	R10
	600 x 1200	Polished	10mm	NA
4	450 x 900	Natural	10mm	R10
	450 x 900	Polished	10mm	NA





450 x 900

• www.surface360.co.uk